# DISCOVERY OF THE ATOMIC IRON TAIL OF COMET MCNAUGHT USING THE HELIOSPHERIC IMAGER ON STEREO

M. FULLE

INAF-Osservatorio Astronomico Via Tiepolo 11, I-34143 Trieste, Italy; fulle@oats.inaf.it

F. LEBLANC<sup>1</sup>

Service d'Aeronomie du CNRS/IPSL, 91371 Verrieres le Buisson, France

R. A. HARRISON, C. J. DAVIS, AND C. J. EYLES<sup>2</sup>

Rutherford Appleton Laboratory, Oxfordshire, UK

J. P. HALAIN

Centre Spatial de Liege, Belgium

R. A. HOWARD

Naval Research Laboratory, Washington, DC

D. BOCKELÉE-MORVAN

Observatoire de Paris-Meudon, 5 Place Jules Janssen, 92195 Meudon, France

G. CREMONESE

INAF-Osservatorio Astronomico, Padova, Italy

AND

T. SCARMATO

UAI-CARA, San Costantino di Briatico (VV), Italy Received 2007 March 22; accepted 2007 April 6; published 2007 April 27

## ABSTRACT

In 2007 January, at the heliocentric distance r < 0.3 AU, comet McNaught 2006P1 became the brightest comet since C/Ikeya-Seki 1965S1 and was continuously monitored by space-based solar observatories. We provide strong evidence that an archlike tail observed by the Heliospheric Imager aboard the *STEREO* spacecraft is the first ever detected tail composed of neutral Fe atoms. We obtain an Fe lifetime  $\tau = (4.1 \pm 0.4) \times 10^4$  s at r = 0.25 AU, in agreement with theoretical predictions of the photoionization lifetime. The expected dust temperature is inconsistent with iron sublimation, suggesting that Fe atoms are coming from troilite evaporation. *Subject headings:* atomic data — comets: general — comets: individual (McNaught 2006P1)

1. INTRODUCTION

Comets provide unique information on the cosmic abundances of the solar nebula, which collapsed to form the solar system. Very few data regard the metallic content of comet nuclei, because the temperatures at which metals sublimate are experienced by rare Sun-grazing comets, usually too close to the Sun to be observed by ground-based spectroscopes. In particular, iron was remotely detected in spectra of comet Ikeya-Seki 1965S1 only (Preston 1967). Laboratory analyses of samples collected at comet 81P/Wild 2 showed that most iron is in the form of troilite (FeS) grains (Zolensky et al. 2006). Is this true for all comets? Can we use space-solar observatories to detect iron in Sun-grazing comets and to extract Fe physical properties? This report tries to answer these questions. Since Mercury's surface temperature is close to that of the dust ejected from comet McNaught at perihelion, our results may address exosphere observations of future space missions such as MESSENGER (launched on 2004) and BepiColombo (to be launched on 2013).

#### 2. OBSERVATIONS

Launched in 2006 October, the NASA *STEREO* mission is designed to make three-dimensional observations of the Sun and its outer atmosphere, the heliosphere (Harrison et al. 2005).

The mission comprises two spacecraft placed into heliocentric orbits, one moving ahead of the Earth and one behind. These two spacecraft (named Ahead and Behind and referred to as A and B, respectively) move away from the Earth at a rate that increases the Earth-Sun-spacecraft angle by 22.5° each year. While most of the telescopes on board each spacecraft are Sunpointing, one instrument on each spacecraft-the Heliospheric Imager (HI)-is mounted on the side of the spacecraft and looks back at the Sun-Earth line, its aim being to detect and study Earth-directed solar-ejected clouds known as coronal mass ejections (CMEs). Each instrument comprises two widefield visible light cameras called HI-1 and HI-2. HI-1 has a passband between 630 and 730 nm and has a 20° field of view centered 13.65° from the Sun center. The HI-2 camera has a 400-1000 nm passband and has a 70° field of view centered 53.35° from the Sun center. While the primary science goal of these instruments is to detect Earth-impacting CMEs, it was anticipated that data from these wide-field cameras would be useful for many other science applications, including the observation of comets (Davis & Harrison 2005). During the perihelion passage of comet McNaught, occurring on 2007 January 12.8 UT at the heliocentric distance r = 0.171 AU (corresponding to  $2.56 \times 10^7$  km), the HI-1 instrument on the B spacecraft (HI-1B) took the best resolved images (Nemiroff & Bonnell 2007) of the dust tail with many striae (probably due to fragmentation of fluffy grains) and, well separated from the main dust tail, of an archlike tail stretching  $3 \times 10^7$  km (Fig. 1).

<sup>&</sup>lt;sup>1</sup> Current address: INAF–Osservatorio Astronomico, Via Tiepolo 11, I-34143 Trieste, Italy.

<sup>&</sup>lt;sup>2</sup> Current address: University of Birmingham, UK.

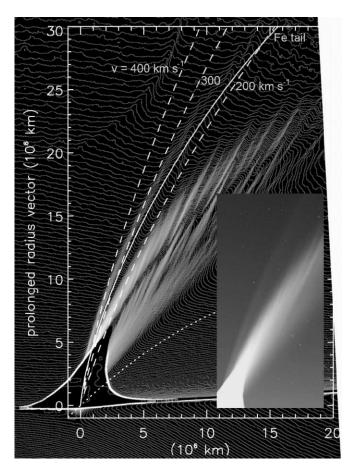


FIG. 1.—Image (insert at the same scale and orientation) and isophotes of the tails of comet McNaught 2006P1 on 2007 January 12.5 UT taken by HI-1B (scale in  $10^6$  km units). The coma around the nucleus has saturated the CCD. The archlike tail corresponds to the solid white line that follows the crest of the isophotes on the left of the main dust tail. The circular arc in the upper left-hand corner is an artifact. Three striae from the dust tail overlap the archlike tail. The (0, 0) point corresponds to the comet nucleus position computed in a *STEREO*-centric reference frame and was identified thanks to stars visible in the original images (see the insert). All the following lines are projected on the sky in a *STEREO*-centric reference frame. *Vertical axis:* Antisolar direction (the Sun is exactly in the bottom direction at 2.56 ×  $10^7$  km from the nucleus). *Dotted line:* Comet's orbit. *Dashed lines:* Model ion tails moving at the given solar wind velocity. *Solid line:* Theoretical Fe tail. The apparent shift to the right of the fitting line closer than  $10^7$  km from the nucleus is due to the brightness gradient of the main dust tail.

#### 3. MODELS OF THE ARCHLIKE TAIL

A first possibility is that the archlike tail is an ion tail. The coma releases ions along the comet's orbit, which are then dragged by the solar wind. Figure 1 displays the tail axis of ions trapped in a solar wind with velocity of 200, 300, or 400 km s<sup>-1</sup>. A velocity of 400 km s<sup>-1</sup> provides the best fit of the archlike tail at 5  $\times$  10<sup>6</sup> km from the nucleus, whereas at 3  $\times$  $10^7$  km from the nucleus, the best fit is given by a velocity of 200 km s<sup>-1</sup>. These velocities would imply that the solar wind accelerated from 200 km s<sup>-1</sup> on January 10.8 to 400 km s<sup>-1</sup> on January 12.5. However, this possibility is inconsistent with the archlike tail observed on January 13.5 (Fig. 2), which would require the acceleration from 250 km s<sup>-1</sup> on January 12.5 to 400 km s<sup>-1</sup> on January 13.5, and with data from the NASA Advanced Composition Explorer (Stone et al. 1990), which observed a roughly constant velocity of the solar wind of 360 km s<sup>-1</sup> between January 12.5 and 15.5, and of 600 km s<sup>-1</sup> between January 15.5 and 20.0. The huge water production rate suggested by the HCN loss rate (N. Biver 2007, private

communication) implies such a wide diamagnetic cavity that water ions (the only ones known to have emission lines between 630 and 730 nm [Wyckoff 1982; Feldman et al. 2004]) should be photodissociated (Huebner et al. 1992) before being able to interact with the solar wind to form the C/2006P1 ion tail.

A second possibility is that the tail particles are driven by solar radiation pressure and gravity forces. The ratio between these forces is the r-independent  $\beta$ -parameter. If, along the orbit, the nucleus ejects particles with a constant  $\beta$ -value, the tail axis is perfectly fitted by lines named syndynes (Finson & Probstein 1968). The archlike tail is fitted by a syndyne of  $\beta \approx 6$ , which is too high for most dust compositions. Only pure graphite spheres with a radius of 80 nm may approach such a  $\beta$ -value (Burns et al. 1979). In such a case, larger graphite grains, less efficiently destroyed by sublimation, should be observed between the archlike and dust tails. On the other hand, submicron grains are much smaller than red light wavelengths, so that no strong scattering should occur in the HI-1B passband. At the end, such small grains are probably charged and dragged by the solar wind. Very porous dust aggregates may approach high  $\beta$ -values, and all observations point out that dust is probably fluffy in all comets. However, the fact that no comet ever showed a dust tail with  $\beta > 1$  (Fulle 2004) suggests that fluffy grains also have low  $\beta$ -values. Computations of  $\beta$  for such aggregates are not yet available (Kolokolova et al. 2004).

A tail composed of neutral atoms pushed away by solar radiation pressure (Fulle 2004) is actually more consistent with the observations. A neutral Na tail was observed in comet Hale-Bopp 1995O1 (Cremonese et al. 1997), but the computed Na tail is close to a syndyne of  $\beta \approx 80$  and does not fit the archlike tail. The  $\beta$ -value of neutral atoms depends on the solar radiation pressure, which is proportional to the total number of excitations per unit time of an atom, the g-factor (Fulle 2004; Cremonese et al. 1997). We have computed  $\beta$  as a function of the heliocentric radial velocity for the 13 most abundant chemical species using the solar UV flux (Huebner et al. 1992), the high-resolution visible solar flux (Kurucz et al. 1984)-both in guiet-Sun conditions-and oscillator strengths for all resonant lines (Morton 2003, 2004). For each element, we have calculated the atomic tail using the velocity-dependent  $\beta$ , which has then been fitted by syndynes providing us with a range of equivalent constant  $\beta$ -values consistent with each atomic tail. Table 1 shows that only Al and Fe have an equivalent constant  $\beta \approx 6$ . Although Fe resonant lines have wavelengths between 194 and 525 nm, Fe has many spectral lines associated with transitions from upper to lower excited states between 630 and 730 nm (Beristain et al. 1998). Neutral Fe emission lines were the strongest in the spectra of comet Ikeya-Seki 1965S1 observed at r = 0.14 AU (Preston 1967).

We have computed the motion of Fe atoms according to the Fe velocity-dependent  $\beta$ . The theoretical Fe tail matches very well the archlike tail as indicated Figure 1. While the comet exited the HI-1B field of view a few hours after perihelion, HI-1A observed the comet between January 12.0 and 14.5. For each of these observations, the projection on the sky of the Fe tail was calculated following the same numerical approach. The neutral Fe tail fits all available observations as illustrated by Figure 2. In order to derive the surface brightness along the axis of the archlike tail, we have considered sections of the image oriented perpendicular to the tail axis. These sections are dominated by the dust tail background, fitted by Gaussians with parameters calculated for each slice. The dust tail Gaussians overlap a background due to the solar corona and the view-angle–dependent sensitivity, which, close to the archlike




FIG. 2.—Fit of the archlike tail by means of the computed Fe tail (*solid white lines*) for six HI-1A comet observations. The edge of the field of view is visible in the first two top panels (January 12.0 and 12.5; the comet just entered the field of view) and in the last two bottom panels (January 14.0 and 14.5; the comet nucleus is exiting the field of view). The images are dominated by the dust tail with many striae; some of them overlap the archlike tail. The vertical axis is along the antisolar direction. The Sun-comet distance r is also given; the perihelion occurred between the second and third panels. See Fig. 1 for further explanations.

tail, is well fitted by a linear gradient calculated for each slice. We subtract both Gaussian and linear backgrounds of each slice, getting sections with emissions from only the archlike tail, which provide us the tail brightness and width (Fig. 3). A definitive calibration of the cameras can only be carried out after many weeks of observations. For a preliminary calibration, in the HI-1A image taken on January 14.0 UT, we have found four *Hipparcos* stars of spectrum G0 V–G5 V of V magnitude between V = 6.11 and V = 8.55. The HI-1 passband is well approximated by the w passband (Tedesco et al. 1982), with zero color index V - w for solar-type stars, providing a zero-point magnitude  $V_0 = 19.28 \pm 0.13$ .

TABLE 1 Computed Equivalent Constant  $\beta$  and Photoionization Lifetimes

		Photoionization Lifetime (s) at 1 AU	
Атом	Equivalent $\beta$	Huebner et al. (1992)	This Letter
Н	$0.20 \pm 0.15$	$1.4 \times 10^{7}$	$7.8 \times 10^{6}$
С	$(1.15 \pm 0.05) \times 10^{-3}$	$2.4 \times 10^{6}$	$1.1 \times 10^{6}$
Ν	$(5 \pm 1) \times 10^{-5}$	$5.4 \times 10^{6}$	$2.0 \times 10^{6}$
0	$(4 \pm 2) \times 10^{-5}$	$4.7 \times 10^{6}$	$2.0 \times 10^{6}$
Na	$75 \pm 5$	$6.2 \times 10^4$	$1.9 \times 10^{5}$
Mg	$1.3 \pm 0.3$		$2.1 \times 10^{6}$
Al	$5 \pm 2$		$1.4 \times 10^{3}$
Si	$(7 \pm 1) \times 10^{-2}$		$4.4 \times 10^{4}$
S	$(6 \pm 1) \times 10^{-4}$	$9.4 \times 10^{5}$	$4.2 \times 10^{5}$
Ar	$(4 \pm 1) \times 10^{-8}$	$3.3 \times 10^{6}$	$1.4 \times 10^{6}$
Κ	$56 \pm 2$	$4.3 \times 10^{4}$	
Ca	$40 \pm 10$		$1.4 \times 10^{4}$
Fe	$6.0 \pm 0.5$		$5.1 \times 10^{5}$

#### 4. RESULTS AND CONCLUSIONS

The tail brightness plotted in Figure 3 can be fitted according to dust tail theory (Fulle 2004). The observed brightness decreases by orders of magnitude faster than that expected for a dust tail. This is strong evidence against the dust (graphite or fluffy grains) tail hypothesis. Support for the iron tail is in fact obtained by fitting the observed tail brightness with the theory of the neutral atom tail (Fulle 2004; Cremonese et al. 1997), which accounts for a lifetime  $\tau$  against ionization. All archlike tail profiles observed between January 12.0 and 14.5 are best fitted by the same ionization lifetime  $\tau = (4.1 \pm 0.4) \times 10^4$  s at the averaged tail  $r \approx 0.25$  AU (Fig. 3). This fact confirms that the image background was correctly subtracted from the data and suggests that the Fe loss rate remained roughly constant at  $r \le 0.2$  AU. Since  $\tau$  depends on  $r^2$ , we get  $\tau = (6.6 \pm$  $(0.6) \times 10^5$  s at r = 1 AU. Table 1 provides the lifetimes against photoionization of the most abundant chemical species calculated using the same solar flux as before and theoretical cross sections (Verner et al. 1996). Taking into account the uncertainty on the solar EUV-UV flux and on the photoionization cross sections, the Fe photo-ionization lifetime matches very well the observed  $\tau$ -value, whereas the Al lifetime is a factor 400 shorter. Our Na lifetime computation agrees with  $\tau = 1.7 \times 10^5$  s observed at 1 AU (Cremonese et al. 1997). When we assume a zero spectral index, the Fe tail brightness becomes  $10^{-8}\delta$  Jy sr<sup>-1</sup> (where  $\delta$  is the Fe atom column density; Fig. 3), so that our preliminary calibration suggests an Fe loss rate  $Q_{\rm Fe} \approx 10^{30} \text{ s}^{-1} \approx 10^{-1} Q_{\rm H_2O}$ of C/1995O1 at perihelion (Bockelée-Morvan et al. 2004). When we assume the dust-to-gas ratio  $\chi \approx 10$  observed in 1P/Halley (Fulle 2004), since Afp of C/2006P1 is a factor 10 higher than

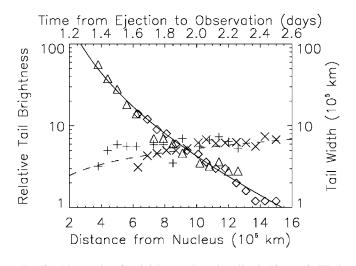


FIG. 3.—Measured surface brightness along the tail axis (*diamonds*: HI-1B data of January 12.5 UT; *triangles*: HI-1A data of January 14.0 UT) and fit (*solid line*) by means of the theoretical brightness of a neutral Fe tail with a lifetime  $\tau = 4.1 \times 10^4$  s. Measured tail FWHM (*mult crosses*: January 12.5, HI-1B; *plus signs*: January 14.0, HI-1A) and fit (*dashed line*) by means of an Fe expansion velocity of 1.5 km s<sup>-1</sup>. The symbol sizes give the measurement standard deviation. No tail brightness or width measurements are possible at nucleus distances smaller than  $4 \times 10^6$  km, owing to image saturation, and larger than  $1.5 \times 10^7$  km, due to pollution from dust striae. In such a range, the terminal Fe heliocentric radial velocity increases from 80 to 120 km s<sup>-1</sup>. Preliminary calibration suggests that the unit relative tail brightness corresponds to  $10^6$  Jy sr<sup>-1</sup> and to the Fe atom column density  $\delta = 10^{14}$  m<sup>-2</sup>.

that of C/1995O1 at perihelion (Sostero 2007), we get  $Q_{\rm Fe} \approx 10^{-3} Q_{\rm dust}$  (or even less if  $\chi > 10$ ), in agreement with Fe abundance in comet dust samples (Zolensky et al. 2006).

The tail width provides the ejection velocity of the Fe atoms from the coma, which results in  $1.5 \pm 0.2$  km s<sup>-1</sup>, in agreement with available HCN velocity-resolved spectra (Biver 2007, private communication) and fluid-dynamic coma models at  $r \leq$ 0.2 AU (Crifo et al. 2004). Fe atoms may be released from the nucleus surface and/or from dust, and then accelerated to the gas velocity in the large collisional coma. Fe atoms may sublimate from fluffy troilite grains (Zolensky et al. 2006), suggesting a dust temperature T > 680 K (FeS condensation temperature [Pollack et al. 1994]) at  $r \le 0.2$  AU, in agreement with blackbody extrapolations of the dust temperature observed at comet 1P/Halley (Tokunaga et al. 1988). All data on dust temperature (Kolokolova et al. 2004) are inconsistent with direct sublimation of metallic Fe, which would require T > 1000 K (Knacke et al. 1991) at  $r \le 0.2$  AU. Troilite may be the most abundant sulfide not only in comets. Mercury's crust could have a composition similar to the mineral assemblages found in aubritic meteorites (Burbine et al. 2002), with troilite the most abundant sulfide, usually found in abundance ranging from 1% volume to 7% volume of Shallowater aubrite. The bright radar spots seen at Mercury's poles may be due to volume scattering from elemental sulfur (Sprague et al. 1995), present in the regolith as iron sulfides.

We acknowledge the careful review of the first draft by Bruno Caprile and John Danziger.

## REFERENCES

- Beristain, G., Edwards, S., & Kwan, J. 1998, ApJ, 499, 828
- Bockelée-Morvan, D., Crovisier, J., Mumma, M. J., & Weaver, H. A. 2004, in Comets II, ed. M. C. Festou, H. U. Keller, & H. A. Weaver (Tucson: Univ. Arizona Press), 391
- Burbine, T. H., McCoy, T. J., Nittler, L. R., Benedix, G. K., Cloutis, E. A., & Dickinson, T. L. 2002, Meteoritics Planet. Sci., 37, 1233
- Burns, J. A., Lamy, P. L., & Soter, S. 1979, Icarus, 40, 1
- Cremonese, G., et al. 1997, ApJ, 490, L199
- Crifo, J. F., Fulle, M., Komle, N. I., & Szego, K. 2004, in Comets II, ed. M. C. Festou, H. U. Keller, & H. A. Weaver (Tucson: Univ. Arizona Press), 471
- Davis, C. J., & Harrison, R. A. 2005, Adv. Space Res., 36, 1524
- Feldman, P. D., Cochran, A. L., & Combi, M. R. 2004, in Comets II, ed. M. C. Festou, H. U. Keller, & H. A. Weaver (Tucson: Univ. Arizona Press), 425
- Finson, M. L., & Probstein, R. F. 1968, ApJ, 154, 327
- Fulle, M. 2004, in Comets II, ed. M. C. Festou, H. U. Keller, & H. A. Weaver (Tucson: Univ. Arizona Press), 565
- Harrison, R. A., Davis, C. J., & Eyles, C. J. 2005, Adv. Space Res., 36, 1512
- Huebner, W. F., Keady, J. J., & Lyon, S. P. 1992, Ap&SS, 195, 1
- Knacke, O., Kubaschewski, O., & Hesselmann, K. 1991, Thermochemical Properties of Inorganics Substances (New York: Springer)
- Kolokolova, L., Hanner, M. S., Levasseur-Regourd, A. C., & Gustafson, B. A. S. 2004, in Comets II, ed. M. C. Festou, H. U. Keller, & H. A. Weaver (Tucson: Univ. Arizona Press), 577

- Kurucz, R. L., Furenlid, I., Brault, J., & Testerman, L. 1984, Solar Flux Atlas from 296 to 1300 nm (National Solar Observatory Atlas, No. 1) (Sunspot: NSO)
- Morton, D. C. 2003, ApJS, 149, 205
- ——. 2004, ApJS, 151, 403
- Nemiroff, R., & Bonnell, J. 2007, Astronomy Picture of the Day, http:// antwrp.gsfc.nasa.gov/apod/ap070117.html
- Pollack, J. B., Hollenbach, D., Beckwith, S., Simonelli, D. P., Roush, T., & Fong, W. 1994, ApJ, 421, 615
- Preston, G. W. 1967, ApJ, 147, 718
- Sostero, G. 2007, Cometary Data Archive for Amateur Astronomers, http:// cara.uai.it
- Sprague, H. A. L., Hunten, D. M., & Lodders, K. 1995, Icarus, 118, 211
- Stone, E. C., et al. 1990, in AIP Conf. Proc. 203, Particle Astrophysics: The NASA Cosmic Ray Program for the 1990s and Beyond, ed. M. V. Jones, F. J. Kerr, & J. F. Ormes (New York: AIP), 48
- Tedesco, E. F., Tholen, D. J., & Zellner, B. 1982, AJ, 87, 1585
- Tokunaga, A., Golish, T., Griep, D., Kaminski, C., & Hanner, M. S. 1988, AJ, 96, 1971
- Verner, D. A., Ferland, G. J., Korista, K. T., & Yakovlev, D. G. 1996, ApJ, 465, 487
- Wyckoff, S. 1982, in Comets, ed. L. L. Wilkening (Tucson: Univ. Arizona Press), 3
- Zolensky, M. E., et al. 2006, Science, 314, 1735